IVES. Decorative pulls

Latches, catches & bolts Flush bolts & coordinators Pulls & plates

Ċ

в



8848 Latitude straight solid door pull

1" Round pull with 2" Round black mounting posts Available sizes: 12"

Certifications

Meets ANSI A156.06

Mounting

- Heavy duty mounting hardware exceeds industry standards
- 3/8-16 mounting hardware
- Specify door thickness. Standard mounting hardware for door thickness of 1-1/2" to 1-3/4" unless otherwise specified. Accessory package available for 2" and 2-1/4" thick doors.
- Comes standard with thru-bolt screws and decorative washers.
- Optional mounting hardware available (see general information section for details)
 A, F, I, L, N, O, P, Q, X
- Mounting hardware for other door thicknesses are available as engineering special, consult customer service.

Product number	Projection "A"	Clearance	Center to center "B"	Overall length "C"
8848-2	2-1/2"	1-1/2"	12"	17"

Finishes

2"

- Available in Brass and Stainless Steel substrates. See general information section for specific BHMA finish code, finish description, US finish code, and substrate information.
- Standard finishes available;
- 605, 613, 619, 625, 626, 630, 643e/716, BLK
- Custom finishes are available as engineering special, consult customer service.

Additional information

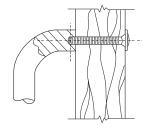
- Specify PR when ordering a set of pulls for back to back mounting
- For one back to back machined pull, specify Nsgl or Psgl (glass doors)
- Custom lengths are available as engineering special, consult customer service.

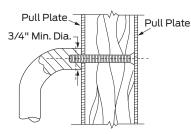


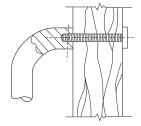
Mounting sizes

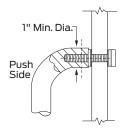
- All mounting hardware is for standard 1-3/4" door.
- Optional mounting hardware for 2" and 2-1/4" doors for many pulls. See pull detail for availability.
- Other mounting hardware sizes available as engineering special. Consult Customer Service.

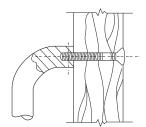
Thru-bolt mounts











Standard mount

- Standard thru-bolt mount with countersunk washers
 Hollow metal and wood door applications
- (2) Flat head mounting screws, plated to match
- (2) Countersunk washers, plated to match

F Mount - Countersunk holes

- Used with countersunk holes in doors
 Wood door applications
- (2) Flat head mounting screws, plated to match

O Mount - Decorative

- Decorative thru-bolt mount
 - Hollow metal and wood door applications
- (2) Decorative mounting bolts machine screw, plated to match

Q Mount - Decorative, glass doors

- Decorative thru-bolt mount
- Glass door applications
- (2) Decorative mounting bolts machine screw, plated to match
- (2) Metal and vinyl washers

X Mount - Security

- Security thru-bolt mount with countersunk washers
 - Hollow metal and wood door applications
 (2) Elaboration application applicat
- (2) Flat head security pin in socket mounting screws, plated to match
- (2) Countersunk washers, plated to match

Latches, catches & bolts

Hinges & pivots

B5 Pulls & plates

Flush bolts & coordinators

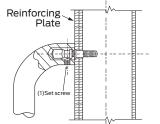
B5

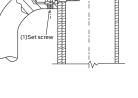
IVES. Pull mounting methods

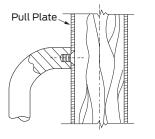
Mounting sizes

- All mounting hardware is for standard 1-3/4" door.
- Optional mounting hardware for 2" and 2-1/4" doors for many pulls. See pull detail for availability.
- Other mounting hardware sizes available as engineering special. Consult Customer Service.

Concealed mounts





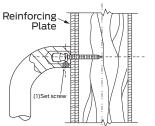


A Mount - Aluminum doors

- Concealed mount
 - Aluminum door applications
- (2) Mounting bolts machine screw
- (2) Set screws
- Designed to be used with rivet nuts. Not supplied.

G Mount - Pull plate

- Concealed mount with pull plate - Hollow metal and wood door applications
- Pull mounts directly onto plate, Plate is attached to door
- (2) Flat head mounting screws



Reinforcing Plate

(1)Set scre

Concealed mount

I Mount - Wood doors

- Wood door applications
- (2) Mounting bolts machine screw
- (2) Set screws

L Mount - Hollow metal doors

- Concealed mount
- Hollow metal door applications
- (2) Mounting bolts machine screw
- (2) Set screws

Hinges & pivots

R6