# **HL6 Mortise**

Mortise push/pull hardware

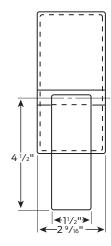
The HL6 with mortise hardware combines the features and convenience of the HL6 push/pull operation with the Schlage L Series heavy-duty mortise lock. The added functionality is particularly useful in areas where locking or electrified access is required.

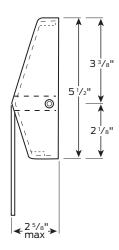


#### Features and benefits

- Quiet functionality
- 16 mortise functions, including electrified and thumbturn options
- Five mounting positions
- 10 finishes, including antimicrobial options
- Seven available options, including request-to-exit and engraving on handles
- Two strike options
- Non-handed
- UL Listed for all single labeled metal or wood doors

#### **Dimensions**

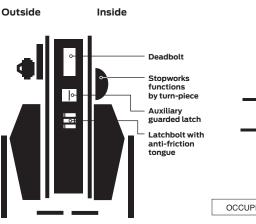




## **HL6 Mortise exit trim**

Using the Von Duprin 9875/9975 mortise exit device, along with Schlage HL6 push/pull trim, Allegion has created an exit device with mortise lock durability and ADA compliance. Consult the Von Duprin 98/99 catalog for complete product information.

### **Functions legend**



### **Functions key**

